"SELV" - safety extra low voltage - axial





GENERAL

- axial fans to exhaust air and fumes directly outside or through short lengths of ducting
- adjustable timer 3-15 minutes
- dynamic humidistat with night time set
- back and anti-hunting device humidistat fans with anti-vibration gasket
- easy plasterboard ceiling installation with (optional) Ceiling Ring
- window installation uses AWK window kits
- AWKDG double glazing kits available
- whisper quiet operation
- can safely be installed in Zones I and II
- all models with remote transformer

SPECIFICATION

- casings from shockproof and heat resistant plastics
- double insulated motors of shaded pole type mounted on self-lubricating, sealed
- ball bearings for long life
- motors incorporate thermal cut-out
- maximum ambient temperature 40°C
- Passive Infra Red sensor range 3m/110°

Axial fans

- 8 models
- IP57 SELV
- For toilets, shower-rooms, bathrooms and utility rooms
- For walls, ceilings or windows (with window kit)
- · Cord, Timer, Humidity Control and PIR
- Fixed or automatic shutters
- Exceeds Building **Regulations requirements** (including new Document F)

COMPLY WITH

- EN60335-2-80
- EC Low Voltage Directive 73/23-93/68
- EC Directive EMC89/336
- CE marked
- **BEAB APPROVED**

RANGE

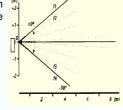
- A10/4CLV cord or remote
- A10/4TLV overrun timer
- A10/4HCTLV ·
- humidistat, cord and timer A10/4ALV
- automatic
- A10/4CALV -
- automatic, cord or remote A10/4CATLV automatic, timer, cord or remote
- A10/4HCTALV -
- automatic, humidistat, cord and timer A10/4PIRLV -
- PIR



+44(0)1494 522337 Fax:



PIR sensor activation range



TYPICAL SPECIFICATION

Supply and install an A10/4TLV modular, axial toilet/bathroom/shower-room fan as supplied by Vectaire Ltd, Lincoln Road, Cressex Business Park, High Wycombe, Bucks, HP12 3RH.

The fan is to be suitable for installation either into a wall, ceiling or window, and be complete with an integral, adjustable, timer.

The fan should be made of shockproof and heat resistant plastic, contain a motor with sealed, self-lubricating bearings and be protected with a thermal cut-out

The fan motor should be double insulated.

The fan is to be BEAB Approved and Marked, CE marked, and comply with current EC Low Voltage Directive EMC89/336 and with BSEN60529. The fan should finally comply with Building Regulations requirements for installation into a toilet/bathroom or showerroom.

The fan should be SELV (IP57) rated, and comply with all current IEE, EC and Building Regulations requirements for installation into a toilet, shower-room, bathroom or utility room.

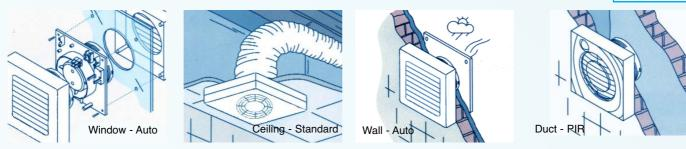
> Email: sales@vectaire.co.uk Web: www.vectaire.co.uk

Vectaire Ltd Lincoln Road, Cressex Business Park High Wycombe, Buckinghamshire, HP12 3RH

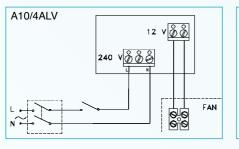
PIR sensor- activated by oroximity

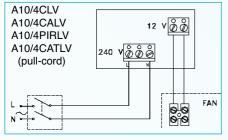
TECHNICAL CHARACTERISTICS

INSTALLATIONS

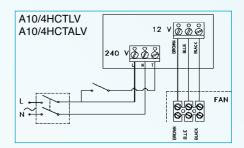


WIRING DIAGRAMS



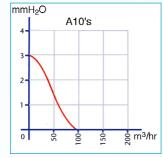


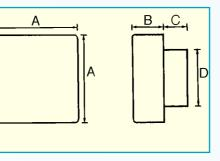
A10/4TLV A10/4CATLV (remote 12 V 🖓 🖉 switch) 240 V<u>@@</u>@ FAN 00 N



PRESSURE CURVES

DIMENSIONS





	А	В	С	D
A 10/4s	150	35	42	98

TECHNICAL DATA

Model	max m³/hr	min m³/hr	max litres/ sec	min litres/ sec	Max mmH ₂ 0	Max Pa	Volts	Hz	Watts	max dbA	min dbA	Hole dia mm	IP57	Weight kg
A 10/4s	98	-	27	-	3	29	12	50	15	41	-	100	yes	0.6

ACCESSORIES



FULL RANGE OF ACCESSORIES AVAILABLE INCLUDING FLEXIBLE AND FLAT DUCTING

+44(0)1494 522333 Tel: Fax: +44(0)1494 522337

Vectaire Ltd Lincoln Road, Cressex Business Park High Wycombe, Buckinghamshire, HP12 3RH

